Case Processing in Nova Scotia Youth Court, Semi-Annual Results April 1 to September 30, 2008-09 to 2012-13

Prepared by Policy, Planning and Research

Nova Scotia Department of Justice

December 2012

Case Processing in Nova Scotia Youth Court

Update: December 2012

Youth case processing time is defined as the elapsed time from the accused's first appearance in youth court until final disposition. Nova Scotia excludes restorative justice cases and bench warrants when calculating case processing times and reporting on the corresponding case volumes. Cases involving restorative justice are excluded because, on average, these cases take over 200 days to complete, which artificially inflates overall processing times. Bench warrants are excluded because, once issued by the Court, the Court cannot control how long it takes to have that warrant executed.

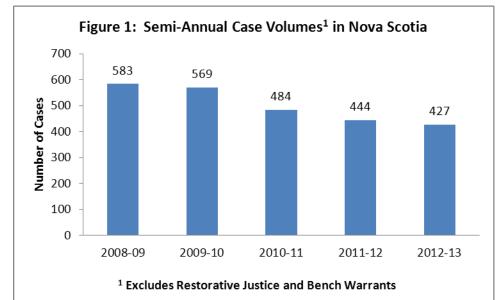
Reducing Case Processing Times

Reducing youth case processing times in the province remains a priority for the Nova Scotia Department of Justice and our justice partners. The Department recognizes that case processing times are impacted by a variety of factors throughout the justice system. Reducing case processing times to reach the target of 98 days requires the combined efforts of the Police, the Nova Scotia Public Prosecution Service, Legal Aid, the Judiciary, the Courts and Corrections. The Department continues to work with its justice partners to identify ways to reduce case processing times and to meet the established target of 98 days from first appearance to final disposition. Committees consisting of Department of Justice staff and justice partners have been established across the province to find local solutions for improving youth case processing times.

Processing Volumes

The volume of youth court cases continued to decline in the first half of 2012-13. Between April 1 and September 30, 2012, 427 youth cases were processed in the province, which is a decrease of 4% (17 cases) from 2011-12 (Figure 1).

In examining case processing volumes and times it is useful to examine results separately for multiple charge and single charge cases, as multiple charge cases are more complex and typically take longer to process. Of the 427 youth cases processed in 2012-13, 67% (285 cases) involved multiple charges while 33% (142 cases) involved single charges. The proportion of multiple charge cases has increased from 61% in 2011-12.

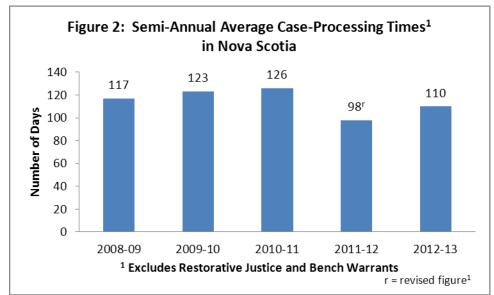


Source: Justice Enterprise Information Network (JEIN), Nova Scotia Department of Justice.

Case Processing Times

In the first half of 2012-13, average case processing times increased to 110 days, or 12 days above the targeted 98 days. This represents an increase of 12 days (12%) from the previous year (Figure 2).

Multiple charge cases took an average of 123 days to process while single charge cases took an average of 84 days to process. As compared to the same time in the prior year, the average time to process multiple charge cases increased by 11 days (10%) and the time to process single charge cases increased by 8 days (11%).

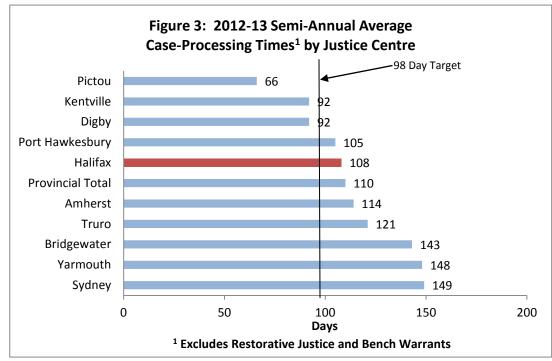


Source: Justice Enterprise Information Network (JEIN), Nova Scotia Department of Justice.

There continued to be significant variation across the province in youth case processing times for the first six months of 2012-13. Average case processing times for the Digby, Kentville, and Pictou Justice Centres were below the target of 98 days. Sydney, Yarmouth, Amherst, Bridgewater, and Truro were above the provincial average of 110 days (Figure 3).

Between the first half of 2011-12 and 2012-13, there were decreases in average case processing times at three of the Justice Centres (Pictou, Sydney, and Digby). The largest increases in average case-processing times occurred in Bridgewater, Port Hawkesbury, and Halifax Justice Centres, which combined, represented almost half (49%) of the youth case volume for the first 6 months of 2012-13. Halifax alone, represented 40% of overall case volume for the first six months of 2012-13.

¹ A total of 31 cases were identified with incorrect end dates (7 cases in 2007-08, 4 cases in 2008-09, 4 cases in 2009-10, 5 cases in 2010-11, 6 cases in 2011-12 and 5 cases in 2012-13). These end dates were corrected resulting in a reduction of one day in the average case processing time for 2011-12.

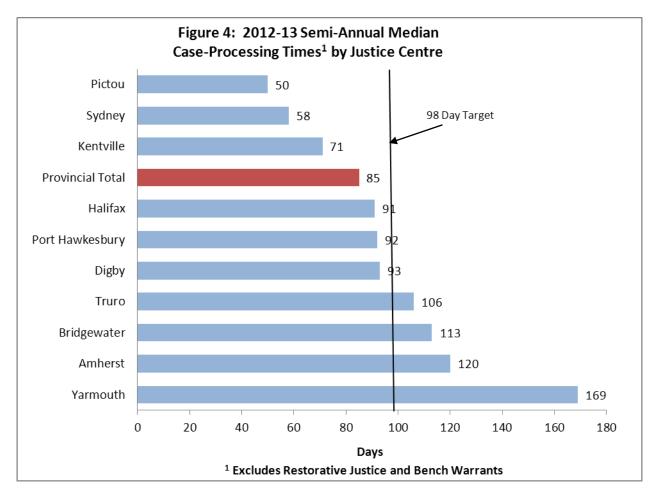


Note: Case processing times are not presented for Dartmouth or Antigonish due to the small number of cases. **Source:** Justice Enterprise Information Network (JEIN), Nova Scotia Department of Justice.

Median Case Processing Times

The median is an equally important measure to consider when examining youth case processing times. The median represents the midpoint at which half of cases fall below and half fall above. While average case processing times can be impacted by a small number of unusually long or short cases, the median case processing time is not impacted by such cases.

In the first six months of 2012-13, the median youth case processing time for the province was 85 days. In other words, one-half of the cases in the province were completed within 85 days or 13 days below the targeted 98 days (Figure 4). For Pictou, Sydney, Kentville, Halifax, Port Hawkesbury and Digby, half of the youth cases were completed in less than 98 days. For the remaining Justice Centres (Yarmouth, Amherst, Bridgewater and Truro), the median was above 98 days, indicating that more than one-half of the cases were above the 98 day target.



Note: Case processing times are not presented for Dartmouth and Antigonish due to the small number of cases. **Source:** Justice Enterprise Information Network (JEIN), Nova Scotia Department of Justice.

Case Processing by Type of Offence

Among the 427 cases processed in the first half of 2012-13, 29% (125) were violent offences, 33% (142) were property offences and 37% (160) were other types of offences.

In the first half of 2012-13, average case processing times were longer for violent offences (130 days) than property (104 days) or other offences (100 days). Compared to the prior year, the average case processing time increased for both violent offences (up 15 days or 13%) and other offences (up 22 days or 28%) and decreased for property offences (down 4 days or 4%).

Serious Charges²

Based on the recommendation of Commissioner Nunn, the Nova Scotia Department of Justice has established a target of seven days from the time a youth is charged with a serious offence to the time he/she appears in court³.

In the first half of 2012-13, serious charges took an average of 8 days to appear in youth court in Nova Scotia, which is 1 day above target.

Pending Charges

For young persons charged with a non-serious offence and who have pending charges (defined as 3 or more criminal charges within the preceding year) the Department established a target of seven days from the time the young person is charged to his/her appearance in youth court.

In the first half of 2012-13, youth with pending charges took an average of 8 days to appear in youth court in Nova Scotia (excluding the Justice of the Peace Centre), which is 1 day above the 7 day target.

For more information contact Judith McPhee, Executive Director, Policy and Information Management, at (902) 424-2691.

² A serious charge is defined as one or more of the following offences: murder, manslaughter, infanticide, criminal negligence causing death, other offences causing death, attempted murder, conspiracy to commit murder, aggravated sexual assault, sexual assault with a weapon, other sexual offences (i.e., sexual interference, invitation to sexual touching, etc.), aggravated assault, assault with a weapon or causing bodily harm, criminal negligence causing bodily harm, kidnapping, hostage taking, abduction under 16, child pornography (possession and production), robbery, extortion, use of explosives causing death/bodily harm, arson, Criminal Code motor vehicle offences which endanger the public (i.e., dangerous driving, impaired driving, and motor vehicle theft), firearms offences, and home invasions.

³ In instances where a youth's first appearance was indicated as the Justice of the Peace Centre, the next scheduled appearance date is used in measuring elapsed time for serious and pending charges. In a small number of these cases a bench warrant was issued or held at the first scheduled appearance. These cases have been excluded from the analysis of serious and pending charges.